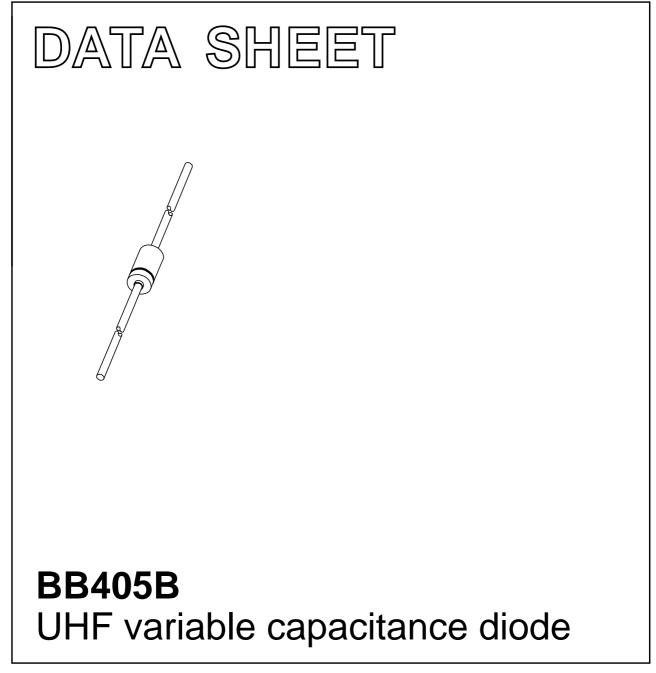
DISCRETE SEMICONDUCTORS



Product specification Supersedes data of April 1992 File under Discrete Semiconductors, SC01 1996 May 03



UHF variable capacitance diode

BB405B

FEATURES

- Excellent linearity
- Matched to 3%
- Hermetically sealed leaded glass SOD68 (DO-34) package
- C28: 2 pF; ratio: 8.3
- · Low series resistance.

APPLICATIONS

- Electronic tuning in UHF television tuners
- VCO.

DESCRIPTION

The BB405B is a variable capacitance diode, fabricated in planar technology, and encapsulated in the hermetically sealed leaded glass SOD68 (DO-34) package.

ELECTRICAL CHARACTERISTICS

 $T_i = 25 \ ^{\circ}C$; unless otherwise specified.

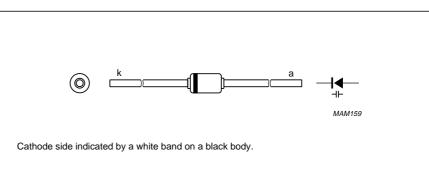


Fig.1 Simplified outline (SOD68; DO34) and symbol.

LIMITING VALUES

In accordance with the Absolute Maximum Rating System (IEC 134).

SYMBOL	PARAMETER	MIN.	MAX.	UNIT
V _R	continuous reverse voltage	_	30	V
I _F	continuous forward current	_	20	mA
T _{stg}	storage temperature	-55	+150	°C
Tj	operating junction temperature	-55	+100	°C

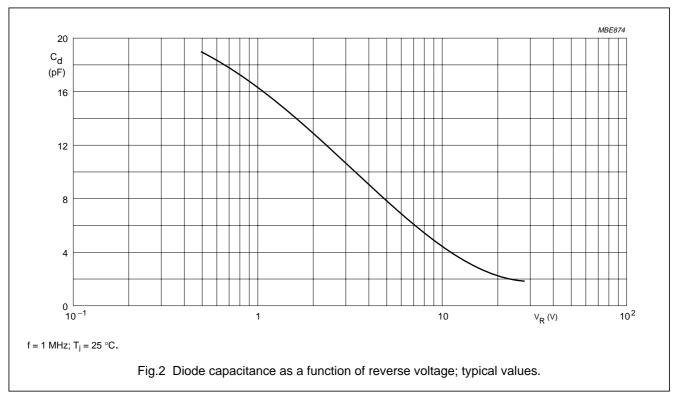
SYMBOL	PARAMETER	CONDITIONS	MIN.	TYP.	MAX.	UNIT
I _R	reverse current	V _R = 28 V; see Fig.3	_	-	10	nA
		V _R = 28 V; T _j = 85 °C; see Fig.3	_	-	200	nA
r _s	diode series resistance	f = 470 MHz; note 1	-	-	0.75	Ω
C _d	diode capacitance	$V_R = 1 V$; f = 1 MHz; see Figs 2 and 4	-	-	18	pF
		V_R = 3 V; f = 1 MHz; see Figs 2 and 4	_	11	_	pF
		V_R = 28 V; f = 1 MHz; see Figs 2 and 4	1.8	-	2.2	pF
$\frac{C_{d(1V)}}{C_{d(28V)}}$	capacitance ratio	f = 1 MHz	7.6	_	_	
$\frac{\Delta C_d}{C_d}$	capacitance matching	V _R = 0.5 to 28 V	_	_	3	%

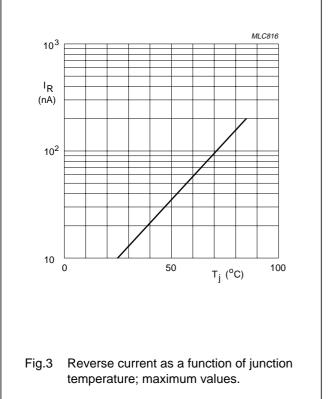
Note

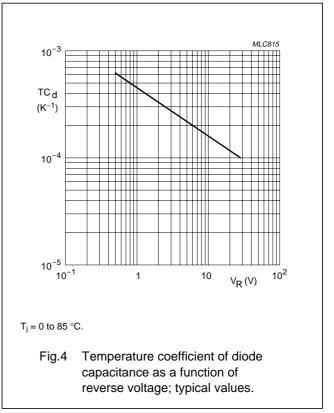
1. V_R is the value at which $C_d = 9 \text{ pF}$.

UHF variable capacitance diode

GRAPHICAL DATA





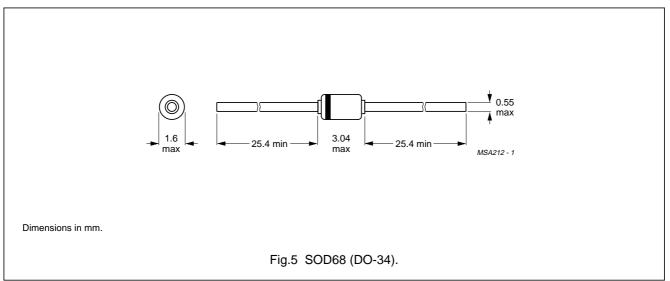


BB405B

UHF variable capacitance diode

BB405B

PACKAGE OUTLINE



DEFINITIONS

Data sheet status		
Objective specification	e specification This data sheet contains target or goal specifications for product development.	
Preliminary specification	This data sheet contains preliminary data; supplementary data may be published later.	
Product specification	This data sheet contains final product specifications.	
Limiting values		
more of the limiting values of the device at these or at	n accordance with the Absolute Maximum Rating System (IEC 134). Stress above one or may cause permanent damage to the device. These are stress ratings only and operation any other conditions above those given in the Characteristics sections of the specification limiting values for extended periods may affect device reliability.	
Application information		

LIFE SUPPORT APPLICATIONS

These products are not designed for use in life support appliances, devices, or systems where malfunction of these products can reasonably be expected to result in personal injury. Philips customers using or selling these products for use in such applications do so at their own risk and agree to fully indemnify Philips for any damages resulting from such improper use or sale.